RH Series

Single Cartridge Filter Housings with Ring Nut Closure





- Designed for industrial and commercial filter applications
- · Heavy duty construction for maximum durability
- Various materials of construction for wide range of process requirements
 - -316L stainless steel
 - Brass head with 304L Stainless Steel body
- Accepts Double Open End (DOE) cartridges (Internal O-ring (213) cartridge optional)
- Available with 1/2", 3/4" and 1" in-line connections for easy installation.
- · Ring nut closure for quick cartridge change outs
- Spring loaded knife edge seal provides positive sealing for variable length cartridges
- · Supplied with mounting bracket kit and wrench
- Numerous gasket options for compatibility with most fluids

Applications

Water Chemicals
Food & Beverage Electronics

Oil Inks / Paints / Coatings

Coolants Pulp & Paper

Specifications & Operating Parameters

Maximum Operating Pressure

300 psig (20.7 bar) @ 200°F (93°C)

Connections

Inlet /Outlet: 1/2", 3/4" or 1" FNPT

Optional: BSPT, RF Flanges, Sanitary Ferrules or

Grooved Fittings

Drain: RHB - 1/8" NPT Plug

RHB - Petcock

Materials of Construction

Head / Shell: RHS 316L SS / 316L SS

RHS Brass / 304L Stainless Steel

Drain: RHS - 316L SS Plug

RHB - Brass

Gaskets

Buna N (FDA Grade)

Optional: EPR, Silicone, Viton

Cartridge Type

DOE Cartridges

Optional: Internal O-ring (213) SOE

Custom Options

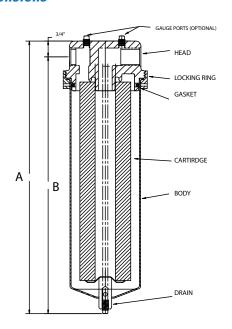
- Gauge Ports
- Vent Port with Vent Screw

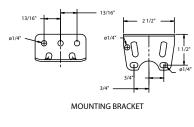
See Ordering Guide for complete selection of options

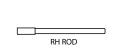
MODEL	QUANTITY (LENGTH) OF CARTRIDGES+	MAXIMUM FLOW RATE* GPM (LPM)	MAXIMUM DIAMETER CARTRIDGE	DRAIN SIZE	DIMENSIONS	
					Α	В
RH-78	1 (9 3/4 - 10")	7 (26.5)	2 3/4"	1/8"	13 9/16" (34.4 cm)	12 3/4" (32.4 cm)
RH-80	1 (19 1/2 - 20")	14 (53)	2 3/4"	1/8"	23 9/16" (59.8 cm)	22 3/4" (57.8 cm)
RH-90	1 (30")	21(79.5)	2 3/4"	1/8"	33 9/16" (85.2 cm)	32 3/4" (83.2 cm)

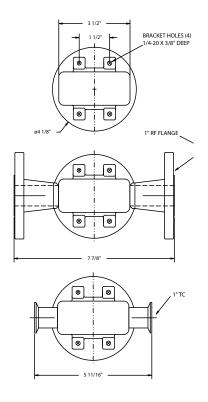
^{*} Based upon 7 gpm (26.5 lpm) per 10" cartridge length with a 25 micron wound cartridge at 2 PSID clean and a viscosity of 1 cps. Flow rates are guidelines only. Actual flow rates are based upon fluid, viscosity, cartridge type, micron ratings and other factors

Dimensions









Ordering Guide (Example: RHS-786-B)

RH	\$	- 78	6		В
MODEL	MATERIAL	CARTRIDGE LENGTH	PIPE SIZE FNPT	OPTIONS	GASKET
RH	S = 316L Stainless Steel with Stainless Steel Plug B = Brass Head with 304L Stainless Steel Sump and Nickel Plated Brass Ring Nut and Brass Petcock	78 = 93/4-10" 80 = 191/2-20" 90 = 291/2-30"	4 = 1/2" 6 = 3/4" 8 = 1"	Blank = None BSP = BSP thread 1F = 1" Flange 1TC = 1" Ferrules GP4* = 1/4" Gauge Ports Vent* = Vent Screw 213 = Internal O-ring (213) Head	B = Buna N (Standard) E = EPR S = Silicone V = Viton

^{*} When specifying vents or gauge ports, the location must be identified as I= Inlet, 0 = Outlet and I/O = Inlet and Outlet (Example: GP4I/O)

Customization

Housings may be customized to meet your precise requirements. Contact Shelco's technical support staff or your distributor for more information.



Shelco Filters

100 Bradley Street Middletown, CT 06457 USA

Tel: 800-543-5843 / Fax: 860-854-6120 / E-mail: info@shelco.com

MicroSentryTM, MicroVantageTM, Shelco Filters® and the Shelco logo are registered trademarks of the Tinny Corporation. Shelco Filters is a division of the Tinny Corporation.