# Diaphragm-Type Threaded Sanitary Diaphragm Seal Type L990.18

WIKA Datasheet L990.18

# **Applications**

- Food & Beverage
- Pharmaceutical Industry
- Hygienic Pressure Media



L990.18 Threaded DIN 11851 Diaphragm Seal

#### **Standard Features**

#### Design

External, flush diaphragm and female or male hygienic – type connection, which requires hydraulic fluid to transmit pressure to the measuring instrument.

## **Process Connection**

DN25 to DN80 per DIN11851

#### **Instrument Connection**

Capillary, 1/4" or 1/2" NPT-female

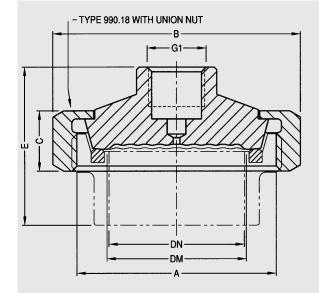
### **Suitable Pressure Ranges**

15 psi to 600 psi

Available Options (connections, materials, etc.) See Selection Guide (over)

To determine the effects of temperature and response time in a specific application, contact the factory for an **Application Questionnaire**. The information provided will allow WIKA Technical Support to accurately model your application parameters using state-of-the-art computer simulation techniques.

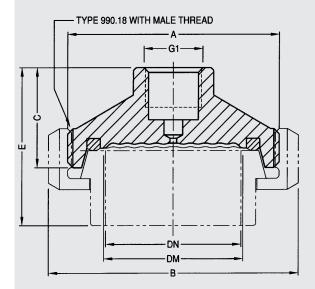




DN=NOMINAL PIPE SIZE DM=EFFECTIVE DIAPHRAGM DIAMETER

ALL DIMENSIONS IN INCHES UNLESS OTHERWISE NOT									
DN	MWP	Α	В	С	DM	Е	G1	WEIGHT	
[mm]	psi	[mm]						lbs	
25	600	Rd52x1/6	2.48	0.83	1.0	2.36	1/4NPT OR 1/2NPT FEMALE	1.3	
32	600	Rd58x1/6	2.76	0.83	1.3	2.72		1.6	
40	600	Rd65x1/6	3.07	0.83	1.6	2.17		2.5	
50	360	Rd78x1/6	3.62	0.87	2.1	2.32		2.8	

DWG.#2211971-5

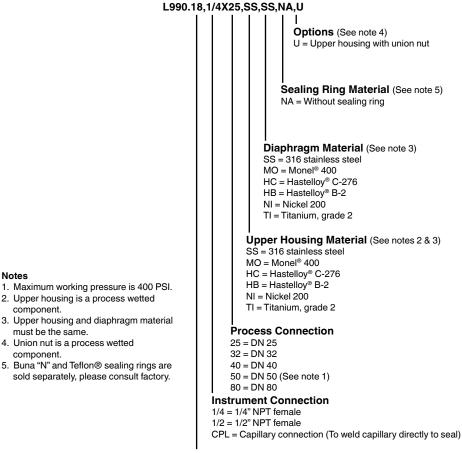


DN=NOMINAL PIPE SIZE
DM=EFFECTIVE DIAPHRAGM DIAMETER
US IN INCHES LINE ESS OTHERWISE NOTES

ALL DIMENSIONS IN INCHES UNLESS OTHERWISE NOTE											
DN	MWP	Α	В	С	DM	E	G1	WEIGHT			
[mm]	psi	[mm]						lbs			
40	600	Rd65x1/6	3.07	1.42	1.6	2.17	1/4NPT OR 1/2NPT FEMALE	2.8			
50	360	Rd78x1/6	3.62	1.42	2.1	2.24		3.0			

DWG.#2211971-5

# Selection Guide - L990.18



Items in bold are available from stock (subject to prior sales). For optional items, consult factory for current lead-time.

2. Upper housing is a process wetted

5. Buna "N" and Teflon® sealing rings are

sold separately, please consult factory.

Notes

component.

component.

must be the same.

4. Union nut is a process wetted

Diaphragm Seal Design (MWP = 600 PSI) L990.18 = Sanitary Seal with Threaded Connection

Options not listed may be available, please consult factory. Fill Fluid & Mounting options: Please reference data sheet ACS 90.MO

Specifications given in this price list represent the state of engineering at the time of printing. Modifications may take place and the specified materials may change without prior notice

WIKA Datasheet L990.18 · 12/2011

Page 3 of 3

## **WIKA Instrument Corporation**

1000 Wiegand Boulevard Lawrenceville, GA 30043-5868 Tel: 888-WIKA-USA • 770-513-8200

Fax: 770-338-5118 E-Mail: info@wika.com www.wika.com